theLuxa R180 WH

Item no.: 1010200



Presence and motion detectors Wall installation outdoor

Description

- Passive infra-red motion detector for wall installation
- 180° detection angle
- For outdoor use
- Protection from tampering thanks to the robust case design
- Covered operating controls under the secured front cover
- Adjustable brightness switching value and switch-off delay
- Area limit via lens attachment
- Mixed light measurement suitable for the control of fluorescent, incandescent, halogen lamps and LEDs
- Zero-cross switching for relay-saving switching and high lamp loads
- Test function for checking detection area
- Installation on flush-mounted socket possible (60 mm)
- Single-handed plug-in installation
- Instant start-up possible via factory preset
- Terminal for protective earth conductor



Technical data

	theLuxa R180 WH	
Operating voltage	230 V AC	
Frequency	50 - 60 Hz	
Stand-by consumption	<0.5 W	
Light measurement	Mixed light measurement	
Number of channels	1	
Colour	White	
Switching output	Light	
Installation type	Wall installation, Outdoor	
Setting range brightness	2 lx - 200 lx	
Switching capacity	10 A at 230 V AC, cos φ = 1	
Detection angle	180°	
Installation height	2.5 m	
Light switch-off delay	2 s - 30 min	
Incandescent/halogen lamp load	2300 W	
Fluorescent lamp load (conventional) not corrected	500 VA	
Fluorescent lamp load (conventional) parallel-corrected	500 W 60 μF	

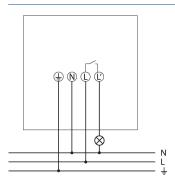
	theLuxa R180 WH	
Fluorescent lamp load (conventional) series-corrected	500 VA	
Fluorescent lamp load (electronic ballast)	500 W	
Energy saving lamps	500 W	
LED lamp < 2 W	50 W	
LED lamp 2-8 W	500 W	
LED lamp > 8 W	500 W	
Lamp types	Incandescent/halogen lamps, fluorescent lamps, Energy saving lamps, LEDs	
Detection range	Semicircular, Semicircular	
Ambient temperature	-25°C 45°C	
Impact resistance	IK09	
Protection class	II	
Type of protection	IP 55	

theLuxa R180 WH

Item no.: 1010200

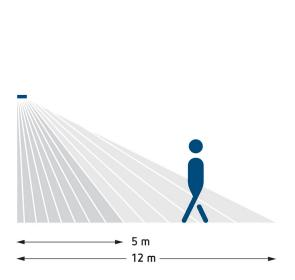


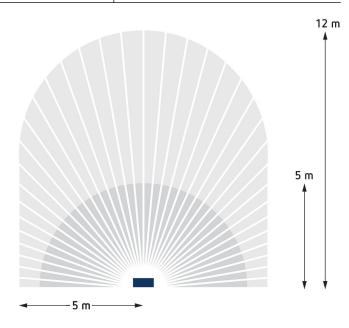
Connection example



Detection range for planning applications at a temperature of 21 °C

Mounting height (A)	Diagonally (t)	Head on to (R)
2.5 m	12 m	5 m



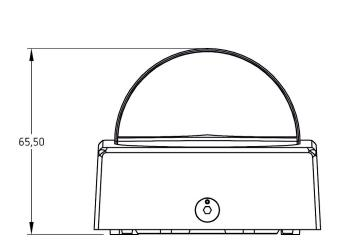


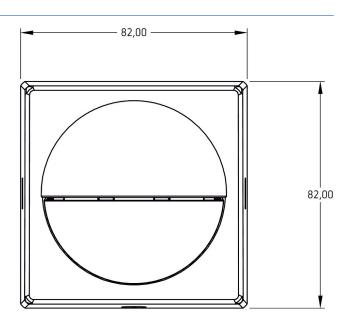
theLuxa R180 WH

Item no.: 1010200



Scale drawings





Accessories

Corner angle 10 WH Item no.: 9070969



Spacer 10 WH Item no.: 9070971

